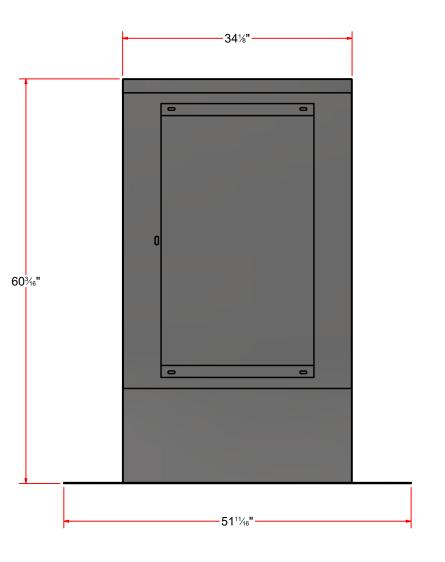


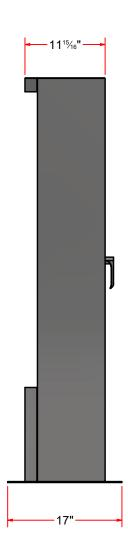
Entrance Module Tombstone

PC3055A

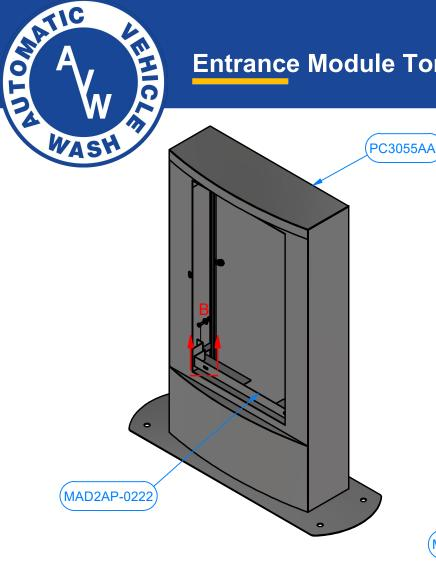


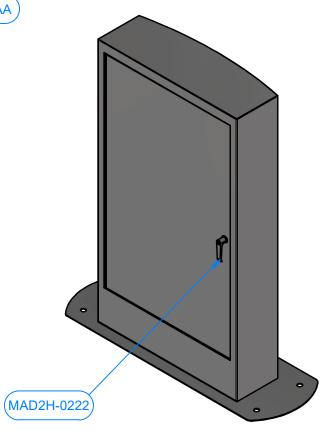
Entrance Module Tombstone - PC3055A





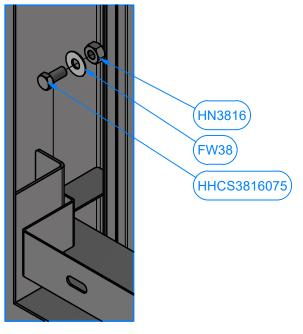
Entrance Module Tombstone - PC3055A





Front ISO

Back ISO



| Parts List | | |
|-------------|-----|--------------------------------------|
| PART NUMBER | QTY | DESCRIPTION |
| FW38 | 4 | 3/8" Flat Washer |
| HHCS3816075 | 4 | 3/8" - 16 x 3/4" Hex Screw |
| HN3816 | 4 | 3/8"-16 18-8ss Heavy Hex Nut |
| MAD2AP-0222 | 2 | Sheet#14Ga 2 x 34-3/8 |
| MAD2H-0222 | 1 | Entrance Module - Cam Lock |
| PC3055AA | 1 | Entrance Module Tombstone [Weldment] |

DETAIL B 3 of 3

© AVW Equipment Company, Inc. 105 S 9th Ave, Maywood, IL 60153 Phone: 708.343.7738 | Fax: 708.343.9065